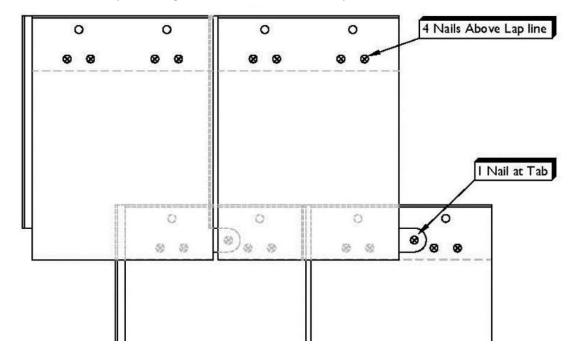
Affirmation of High Wind Installation Compliance

Installation Date:	
Installation address:	
Type of material:	
Amount of material (field squares):	
Property Owner Name:	
Property Owner Email:	

High Wind Installation instructions

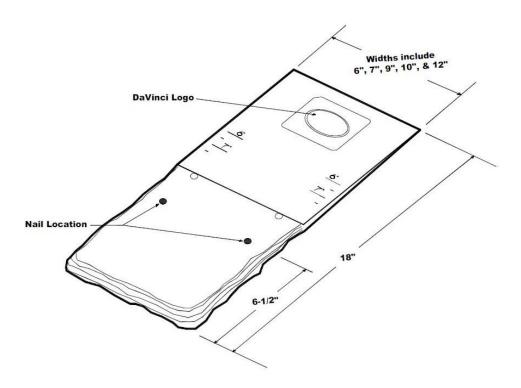
Bellaforté Shake and Slate:

Bellaforté Shake or Slate shall be fastened with five (5) 0.120"x1 ¾" long ring-shank nails*. Four (4) through the holes locations imprinted on the slate/shake and one (1) through the tab on the side. Bellaforté Shake or Slate Hip and Ridge must have a maximum exposure of 10".



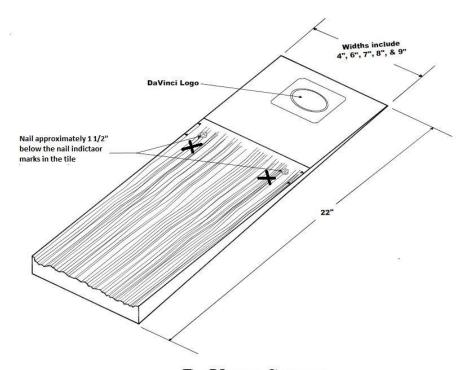
DaVinci Slate:

DaVinci Slate shall have a maximum 6" exposure. DaVinci Slate shall be fastened with two (2) 1 $\frac{1}{2}$ " long ring-shank nails* below the marked holes and 6 $\frac{1}{2}$ " up from the butt edge and shall penetrate through the underlying panel.



DaVinci Shake:

DaVinci Shake shall have a maximum 9" exposure. DaVinci Shake shall be fastened with two (2) 1 3/4" long ring-shank nails* below the marked holes and 9 %" up from the butt edge and shall penetrate through the underlying panel.



DAVINCI SHAKE

*The suggested length nail is sufficient in most normal conditions. Nails used to install hip and ridge, rake tiles, or go through thicker underlayments, etc., will require longer nails. When using a minimum 15/32" plywood all nails must penetrate through the roof deck and extend by a minimum 3/16".

Hip and Ridge:

All one-piece hip and ridge on all products must be installed at a maximum 10" exposure with fasteners long enough to penetrate all the way through 15"/32" decking and extend 3/16". This includes hip and ridge installed on Bellaforté Shake and Slate.

Rake Tile:

Rake tile for Bellaforté Shake and Slate must be installed with one screw in the butt of the tile. This screw may be placed on the roof side or gable side of the tile and be of sufficient length that it has solid holding power.

hereby certify that (Roofing Contractor) installed the DaVinci roof at the above address. The roof was installed as stated in the high wind nailing requirements in this document.		
Principal's Name	Title Title	
Principal's Signature		
	Principal Witness Sign	ature
Company		
	act Information	
Telephone Number:	Email Address:	

Please complete form and return to:

info@davinciroofscapes.com

Or mail to: DaVinci Roofscapes, LLC 13890 W 101 St Lenexa, Kansas 66215